


PRODUCT BROCHURE 2022 FINISHES / CONSTRUCTION / GALLERY



cover: door style • aspen finish • ice cap paint

TABLE OF CONTENTS

Ō	GALLERY	02
	DRAWER & DOOR STYLE OPTIONS	05
	STAIN FINISHES	09
	PAINT FINISHES	10
	CABINET CONSTRUCTION	13



GALLERY



A CONTRACTOR OF THE OWNER OF THE

11

SQUARE RAISED

tundra • paint indigo • american poplar



Aspect door styles are available in American Poplar, Maple, Oak or Painted finishes and as traditional or full overlay. Door styles are available with a traditional slab style drawer front with matching door edge profiles, shaped drawer fronts or matching five-piece drawer fronts. The Sculpted, Square Raised and Oxford Panel shaped drawer fronts feature a more decorative profile that will not match the door edge profiles exactly. For an appearance similar to the door style, choose the matching five-piece drawer front with matching five-piece drawer front style.





VISIT US ONLINE

Go to aspectcabinetry.com to view our complete photo gallery featuring Aspect Cabinetry. You can also explore our large selection of finishes, learn about the construction of our cabinets, and find out where to buy Aspect. All of this and more is just a click away.



DOOR STYLE OPTIONS



Arch Flat white rock american poplar



Aspen w/Sculpted DF . praline maple



Heritage bayou american poplar



Arch Raised autumn red oak



Asherville dover white



Crown Raised ginger maple



Hanover w/Slab DF sandstone maple



Aspen smoke maple



Essex kona maple



Hanover dorian gray

aspectcabinetry.com



Crown Flat surf american poplar

Heritage w/Slab DF

gravelstone

red oak





DOOR STYLE OPTIONS



Lancaster w/Slab DF mink american poplar



Oxford w/Oxford Shaped DF urban red oak



Square Flat chocolate american poplar



Lancaster indigo american poplar



Oxford ^{tundra}

Square Raised

american poplar

. hazel



Landes olympus white



Pioneer sedona maple



Square Raised w/Square Shaped DF dover




Metropolitan castlegate american poplar



Square Flat w/Slab DF dark azure red oak





AMERICAN POPLAR



STAIN FINISHES

RED OAK




- PAINT FINISHES

PAINT COLORS

Painted cabinetry is timeless. With Aspect Cabinetry you will have a look that will lasts for years to come. Painted finishes are available only on maple* wood species.



*painted maple will be maple or other tight grained hardwoods with characteristics similar to maple. Some components, such as center panels of doors will be MDF for stability and appearance.



KITCHEN CABINET COMPANIES AREN'T ALL THE SAME. MAKE SURE YOU PICK ONE THAT HAS A POSITIVE IMPACT ON THE ENVIRONMENT.

A recent study by Hanley-Wood found that environmental sustainability is one of the top reasons cited when selecting cabinets



KITCHEN CABINET MANUFACTURERS ASSOCIATION. ENVIRONMENTAL STEWARDSHIP PROGRAM (ESP). ALL PRODUCTS IMPACT THE ENVIRONMENT FOR ESP PROGRAM CRITERIA, VISIT KCMA.ORG

RESPONSIBLE PROCESS RESOURCE MANAGEMENT:

Cabinet manufacturers are checked to ensure they are dealing with wastes in responsible, sustainable ways and that they have a comprehensive recycling program in place.



ENVIRONMENTAL STEWARDSHIP:

Cabinet manufacturers are checked to ensure they have a written policy stating their commitment to environmental quality and that they attempt to ensure their vendors also engage in environmentally sustainable practices.



SUSTAINABLE PRODUCT RESOURCE MANAGEMENT:

Cabinet manufacturers are investigated to ensure they are purchasing materials from reputable companies with sustainable forestry programs. To earn the KCMA Environmental Stewardship Program Certification Seal, companies need to score 80 out of a possible 110 points in these categories:



COMMUNITY ENGAGEMENT:

Cabinet manufacturers are examined to ensure they demonstrate community involvement and observe all federal, state and local environmental regulations.

AIR QUALITY:

Cabinets are inspected to ensure they meet safe emission standards for formaldehyde and other hazardous air pollutant levels.

For more information, visit www.kcma.org.




Aspect Cabinetry provides built-to-order cabinetry, just for you, with a large selection of cabinet types and sizes. With custom height, depth, and width modifications, Aspect Cabinetry provides the flexibility to meet your individual design needs. You can have affordable cabinets for your entire home without sacrificing quality. The list below outlines our quality construction methods.


CONSTRUCTION METHODS

- 1. 5/8" hardwood dovetail drawer box
- Guides are Blum TANDEM edge BLUMOTION 7/8" extension with integrated soft closing mechanism (optional Blum TANDEM full extension guides with integrated BLUMOTION soft closing mechanism
- 3. 1 1/2" wide solid wood face frames
- 4. Solid wood hanging rails for sturdy installation
- 5. 1/2" cabinet sides (1/4" matching ends applied to 1/2" cabinet sides when finished)
- 1/2" tops and bottoms on wall cabinets and 1/2" bottoms on base cabinets
- 7. 3/4" thick shelves
- 8. Blum COMPACT BLUMOTION 6-way adjustable hinges with integrated soft closing mechanism
- 9. Interior is laminated in an attractive natural maple pattern
- 10. Catalyzed, conversion varnish top coat protects the cabinetry for years to come













back cover: door style • metropolitan finish • ice cap paint *range hood not available



aspectcabinetry.com







Manufactured by W. W. Wood Products, Inc. A family-owned company

NVIRONMENTAL STEWARDSHIP PROGRAM (ESP ALL PRODUCTS IMPACT THE ENVIRONMENT FOR ESP PROGRAM CRITERIA, VISIT KCMA DRG Due to limitations in printing or changes in manufacturing, the finishes and products shown may not be accurately represented or are no longer available. Visit a retailer to view samples and confirm availability.